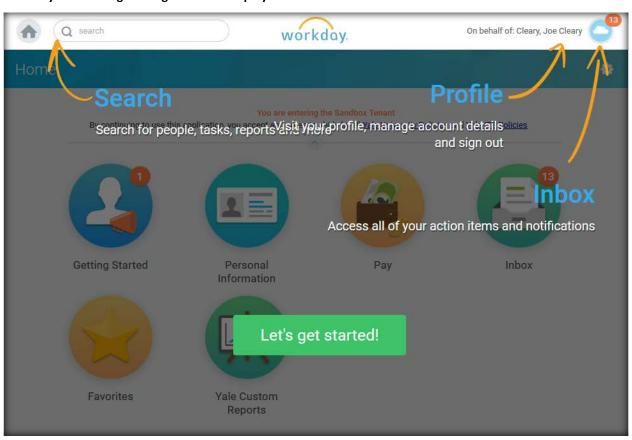
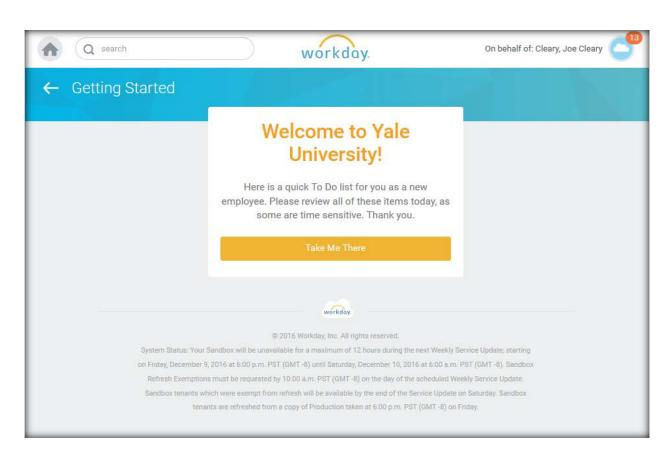
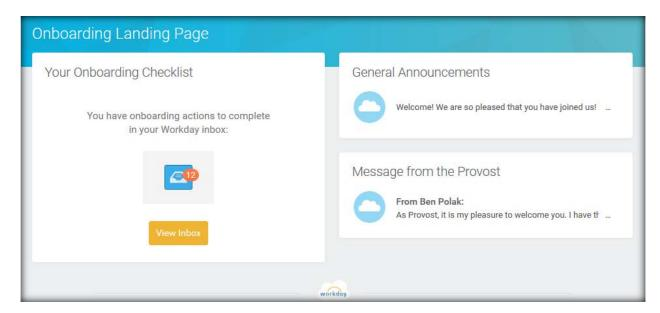
## **Workday Onboarding Messages to New Employee**







## **General Announcements**



Welcome! We are so pleased that you have joined us! We hope you are excited about beginning your career with us. Your first 30 days on campus will be crucial to ensuring your success at the University. This orientation will provide procedural information and links to the tools you will need within your first few weeks as you begin your experience with us.


Yale's Employee Service Center is your primary resource for employee benefits, payroll and personal information. We deliver superior human resources support so that faculty and staff can focus more of their efforts on their core mission and goals.

Email: employee.services@yale.edu

Phone: 203-432-5552 Fax: 203-432-5153

Campus Location: 221 Whitney Avenue, New Haven, CT 06511

Hours: Monday - Friday, 8:30 am to 5:00 pm



## Message from the Provost



From Ben Polak:

As Provost, it is my pleasure to welcome you. I have the privilege of serving as Yale's chief educational and administrative officer after President Salovey. This unique perspective has afforded me the opportunity to know first-hand and believe in, both personally and professionally, the great value of education. Through the dedication and commitment to the mission of the University from our students, faculty, staff, trustees, and alumni, this is a special place to learn and grow.

## **Your Onboarding Checklist**

